

Rev. D

Features

- Ultra High Efficiency (Up to 94%)
- Full Power at Wide Output Current Range (Constant Power)
- Thermal Sensing and Protection for LED Module
- DALI/Timer Dimmable (3 Timer Modes)
- Dim-to-Off with Standby Power ≤ 0.5 W
- Always-on Auxiliary Power: 12Vdc, 200mA (Transient Peak Current up to 400mA)
- Output Lumen Compensation
- Input Surge Protection: 6kV line-line, 10kV line-earth
- All-Around Protection: OVP, SCP, OTP
- Waterproof (IP67) and UL Dry / Damp / Wet Location
- SELV Output
- TYPE HL, for use in a Class I, Division 2 hazardous (Classified) location
- 7 Years Warranty





Description

The *EUD-240SxxxBTA* series is a 240W, constant-current, programmable LED driver that operates from 90-305 Vac input with excellent power factor. Created for many lighting applications including high bay, high mast, sports and roadway, it provides a dim-to-off mode with low standby power. The high efficiency of these drivers and compact metal case enables them to run cooler, significantly improving reliability and extending product life. To ensure trouble-free operation, protection is provided against input surge, output over voltage, short circuit, and over temperature.

Models

Adjustable Output	Full-Power	Default	Input	Output	Max.	Typical	Power	Factor	Model Number
Current Range	Current Range (1)	Output Current	Voltage Range(2)	Voltage Range	Output Power	Efficiency (3)		220Vac	(F)
70-1050mA	700-1050mA	1050 mA	90~305 Vac 127~300 Vdc	114~343Vdc	240W	94.0%	0.99	0.96	EUD-240S105BTA
105-1500mA	1050-1500mA	1050 mA	90~305 Vac 127~300 Vdc	80~229Vdc	240W	93.0%	0.99	0.96	EUD-240S150BTA
140-2100mA	1400-2100mA	1400 mA	90~305 Vac 127~300 Vdc	57~171Vdc	240W	93.5%	0.99	0.96	EUD-240S210BTA
280-4200mA	2800-4200mA	4200 mA	90~305 Vac 127~300 Vdc	29 ~ 86Vdc	240W	93.0%	0.99	0.96	EUD-240S420BTA ⁽⁴⁾
445-6700mA	4450-6700mA	6700 mA	90~305 Vac 127~300 Vdc	18 ~ 54Vdc	240W	93.0%	0.99	0.96	EUD-240S670BTA ⁽⁴⁾

Notes: (1) Output current range with constant power at 240W

(2) Certified voltage range: UL, FCC 100-277Vac or 127-300Vdc; otherwise 100-240Vac or 127-250Vdc (except KS)

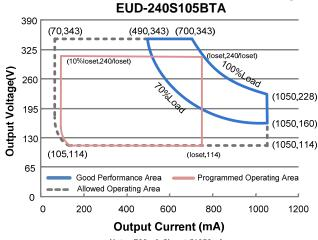
Fax: 86-571-86601139

- (3) Measured at full load and 220Vac input (see below "General Specifications" for details).
- (4) SELV Output
- (5) All the models are certificated to KS, except EUD-240S105BTA

1/14

Rev. D





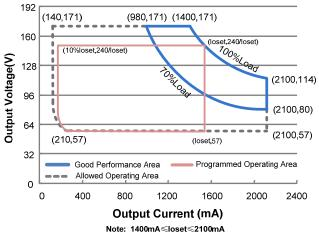
EUD-240S150BTA (105,229) (735,229) (1050,229) (loset,240/loset) Output Voltage(V) 168 (1500,160) 126 (1500, 112)84 (1500,80) (loset80) 42 Good Performance Area Programmed Operating Area Allowed Operating Area 0 0 270 1620 540 810 1080

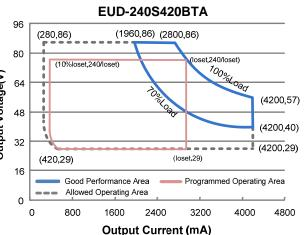
Output Current (mA)

Note: 1050mA≤loset≤1500mA

Note: 700mA≤loset≤1050mA

EUD-240S210BTA

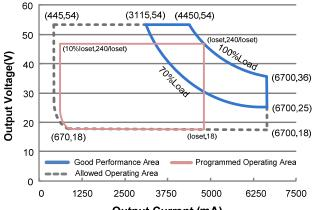




Output Current (IIIA)

Note: 2800mA≤loset≤4200mA

EUD-240S670BTA



Output Current (mA)

2/14

Fax: 86-571-86601139



Rev. D

Input Specifications

Parameter	Min.	Тур.	Max.	Notes	
Input Voltage	90 Vac	-	305 Vac	127-300Vdc	
Input Frequency	47 Hz	-	63 Hz		
	-	-	0.75 MIU	UL8750; 277Vac/ 60Hz, grounding effectively	
Leakage Current	-	-	0.70 mA	IEC60598-1; 240Vac/ 60Hz, grounding effectively	
largest A.O. Occurrent	-	-	3.00 A	Measured at full load and 100 Vac input.	
Input AC Current	-	-	1.30 A	Measured at full load and 220 Vac input.	
Inrush Current(I ² t)	-	-	2.60 A ² s	At 220Vac input, 25 °C cold start, duration=840µs, 10%lpk-10%lpk. See Inrush Current Waveform for the details.	
PF	0.90	-	-	At 100-277Vac, 50-60Hz, 70%-100% Load	
THD	-	-	20%	(168-240W)	
THD	-	-	10%	At 220-240Vac, 50-60Hz, 75%-100% Load (180-240W)	

Output Specifications

Parameter	Min.	Тур.	Max.	Notes
Output Current Tolerance	-5%loset	-	5%loset	At full load condition
Output Current Setting(loset)				
Range			40.50	
EUD-240S105BTA	70 mA	-	1050 mA	
EUD-240S150BTA	105 mA	-	1500 mA	
EUD-240S210BTA	140 mA	-	2100 mA	
EUD-240S420BTA	280 mA	-	4200 mA	
EUD-240S670BTA	445 mA	-	6700 mA	
Output Current Setting Range				
with Constant Power				
EUD-240S105BTA	700 mA	-	1050 mA	
EUD-240S150BTA	1050 mA	-	1500 mA	
EUD-240S210BTA	1400 mA	-	2100 mA	
EUD-240S420BTA	2800 mA	-	4200 mA	
EUD-240S670BTA	4450 mA	-	6700 mA	
Total Output Current Ripple (pk-pk)	-	5%lomax	10%lomax	At full load condition, 20 MHz BW
Output Current Ripple at < 200 Hz (pk-pk)	1	2%lomax	-	At full load condition. Only this component of ripple is associated with visible flicker.
Startup Overshoot Current	-	-	10%lomax	At full load condition
No Load Output Voltage				
EUD-240S105BTA	-	-	360 V	
EUD-240S150BTA	-	-	260 V	
EUD-240S210BTA	-	-	190 V	
EUD-240S420BTA	-	-	96 V	
EUD-240S670BTA	-		66 V	
Line Regulation	-	-	±0.5%	Measured at full load

3/14

Fax: 86-571-86601139

Rev. D

Output Specifications (Continued)

Parameter	Min.	Тур.	Max.	Notes
Load Regulation	-	-	±1.5%	
Turn-on Delay Time	-	-	1.0 s	Measured at 120Vac input, 70%-100% Load
Turn-on Delay Time	-	-	0.5 s	Measured at 220Vac input, 70%-100% Load
Temperature Coefficient of loset	-	0.03%/°C	-	Case temperature = 0°C ~Tc max
12V Auxiliary Output Voltage	10.8 V	12 V	13.2 V	
12V Auxiliary Output Source Current	0 mA	-	200 mA	Return terminal is "OTP-"
12V Auxiliary Output Transient Peak Current	-	-	400 mA	400mA peak for a maximum duration of 300ms in a 2s period during which time the average should not exceed 200mA.

Note: All specifications are typical at 25°C unless otherwise stated.

General Specifications

Parameter	Min.	Тур.	Max.	Notes
Efficiency at 120 Vac input:				
EUD-240S105BTA				
lo= 700 mA	89.0%	91.0%	_	
Io=1050 mA	88.0%	90.0%	_	
EUD-240S150BTA	30.070	00.070		
lo=1050 mA	88.0%	90.0%	-	
Io=1500 mA	87.0%	89.0%	-	Measured at full load and steady-state
EUD-240S210BTA				temperature in 25°C ambient;
Io=1400 mA	89.0%	91.0%	-	(Efficiency will be about 2.0% lower if
lo=2100 mA	87.5%	89.5%	-	measured immediately after startup.)
EUD-240S420BTA				, , ,
lo=2800 mA	88.5%	90.5%	-	
Io=4200 mA	87.0%	89.0%	-	
EUD-240S670BTA				
Io=4450 mA	89.0%	91.0%	-	
Io=6700 mA	87.0%	89.0%	-	
Efficiency at 220 Vac input:				
EUD-240S105BTA				
Io= 700 mA	92.0%	94.0%	-	
Io=1050 mA	90.5%	92.5%	-	
EUD-240S150BTA	04.00/	00.00/		
Io=1050 mA	91.0%	93.0%	-	Management of Still land and attacks
Io=1500 mA	89.5%	91.5%	-	Measured at full load and steady-state
EUD-240S210BTA	04 50/	00.50/		temperature in 25°C ambient;
Io=1400 mA	91.5%	93.5%	-	(Efficiency will be about 2.0% lower if
lo=2100 mA	90.0%	92.0%	-	measured immediately after startup.)
EUD-240S420BTA	04.00/	00.00/		
lo=2800 mA lo=4200 mA	91.0% 89.5%	93.0% 91.5%	-	
10=4200 MA EUD-240S670BTA	09.070	91.070	-	
lo=4450 mA	91.0%	93.0%	_	
lo=6700 mA	89.0%	91.0%	_	



Rev. D

General Specifications (Continued)

Parameter	Min.	Тур.	Max.	Notes
Efficiency at 277 Vac input:				
EUD-240S105BTA				
lo= 700 mA	92.0%	94.0%	-	
lo=1050 mA	91.0%	93.0%	-	
EUD-240S150BTA	0.4 = 0.7	00 50/		
Io=1050 mA	91.5%	93.5%	=	Managered at full load and stoody state
lo=1500 mA EUD-240S210BTA	90.0%	92.0%	-	Measured at full load and steady-state temperature in 25°C ambient;
lo=1400 mA	92.0%	94.0%		(Efficiency will be about 2.0% lower if
lo=2100 mA	90.5%	92.5%	_	measured immediately after startup.)
EUD-240S420BTA	30.370	32.370	_	measured immediately after startup.)
lo=2800 mA	91.5%	93.5%	_	
lo=4200 mA	90.0%	92.0%	_	
EUD-240S670BTA				
lo=4450 mA	91.5%	93.5%	-	
lo=6700 mA	89.0%	91.0%	-	
Standby power	_	_	0.5 W	Measured at 230Vac/50Hz; Dimming off
Startaby power			0.5 **	<i>.</i> 3
		228,000		Measured at 220Vac input, 80%Load and
MTBF	-	Hours	-	25°C ambient temperature (MIL-HDBK-
				217F)
		96,000		Measured at 220Vac input, 80%Load and
Lifetime	-	Hours	-	70°C case temperature; See lifetime vs. Tc
				curve for the details
Operating Case Temperature	4000		.0700	
for Safety Tc_s	-40°C	-	+87°C	
, <u> </u>				Case temperature for 7 years warranty.
Operating Case Temperature	-40°C	_	+75°C	Please see Inventronics Warranty
for Warranty Tc_w	-40 0		.700	Statement for complete details.
				·
Storage Temperature	-40°C	-	+85°C	Humidity: 5%RH to 100%RH
Dimensions			-	With mounting ear
Inches (L × W × H)	8.	63 × 2.66 × 1.5	57	9.45 × 2.66 × 1.57
Millimeters (L × W × H)	2	19 × 67.5 × 39.	.7	240 × 67.5 × 39.7
Net Weight	_	1300 g	_	
		.000 9		

Note: All specifications are typical at 25°C unless otherwise stated.

Dimming Specifications

Parameter	Min.	Тур.	Max.	Notes
DA, DA High Level	9.5V	16V	22.5V	
DA, DA Low Level	-6.5V	0V	6.5V	
DA, DA Current	0mA	-	2mA	



Rev. D

Dimming Specifications (Continued)

	y o poomitourion	100111111111	<u> </u>		
	Parameter		Min. Typ.		Notes
Dimming	EUD-240S105BTA EUD-240S150BTA EUD-240S210BTA EUD-240S420BTA EUD-240S670BTA	10%loset	-	loset	700 mA ≤ loset ≤ 1050 mA 1050 mA ≤ loset < 1500 mA 1400 mA ≤ loset ≤ 2100 mA 2800 mA ≤ loset ≤ 4200 mA 4450 mA ≤ loset ≤ 6700 mA
Output Range	EUD-240S105BTA EUD-240S150BTA EUD-240S210BTA EUD-240S420BTA EUD-240S670BTA	70 mA 105 mA 140 mA 280 mA 445 mA	-	loset	70 mA ≤ loset < 700 mA 105 mA ≤ loset <1050 mA 140 mA ≤ loset <1400 mA 280 mA ≤ loset <2800 mA 445 mA ≤ loset <4450 mA

Note: All specifications are typical at 25 °C unless stated otherwise.

Standards Compliance

Safety Category	Standard
UL/CUL	UL8750,CAN/CSA-C22.2 No. 250.13
CE	EN 61347-1, EN61347-2-13
KS	KS C 7655
EMI Standards	Notes
EN 55015 ⁽¹⁾	Conducted emission Test &Radiated emission Test
EN 61000-3-2	Harmonic current emissions
EN 61000-3-3	Voltage fluctuations & flicker
	ANSI C63.4 Class B
FCC Part 15 ⁽¹⁾	This device complies with Part 15 of the FCC Rules. Operation is subject to the following two conditions: [1] this device may not cause harmful interference, and [2] this device must accept any interference received, including interference that may cause undesired Operation.
EMS Standards	Notes
EN 61000-4-2	Electrostatic Discharge (ESD): 8 kV air discharge, 4 kV contact discharge
EN 61000-4-3	Radio-Frequency Electromagnetic Field Susceptibility Test-RS
EN 61000-4-4	Electrical Fast Transient / Burst-EFT
EN 61000-4-5	Surge Immunity Test: AC Power Line: line to line 6 kV, line to earth 10 kV (2)
EN 61000-4-6	Conducted Radio Frequency Disturbances Test-CS
EN 61000-4-8	Power Frequency Magnetic Field Test
EN 61000-4-11	Voltage Dips
EN 61547	Electromagnetic Immunity Requirements Applies To Lighting Equipment
	Notes
DALI Standards	Notes

Note: (1) This LED driver meets the EMI specifications above, but EMI performance of a luminaire that contains it depends also on the other devices connected to the driver and on the fixture itself.

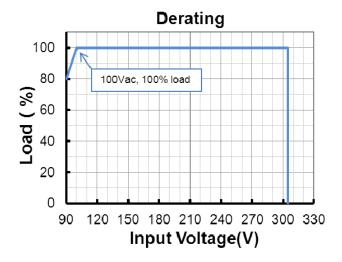
Fax: 86-571-86601139

6/14

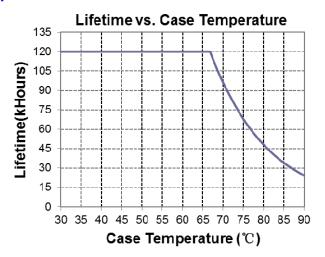
Rev. D

- (2) To perform electric strength (hi-pot) testing, the "GDT ground disconnect" (nut and metal lock sheet) on the driver end-cap should be removed temporarily to prevent the internal gas discharge tube from conducting (as allowed by IEC 60598-1 Clause 10.2). After testing is completed, these items must be reinstalled to restore line-to-earth surge protection and secure the end cap.
- (3) Optional Commands Implemented: 242 (query short circuit), 243 (query open circuit)

Derating



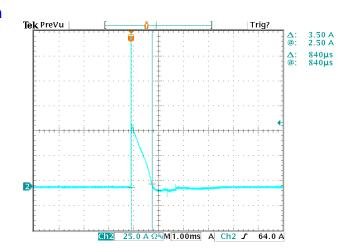
Lifetime vs. Case Temperature



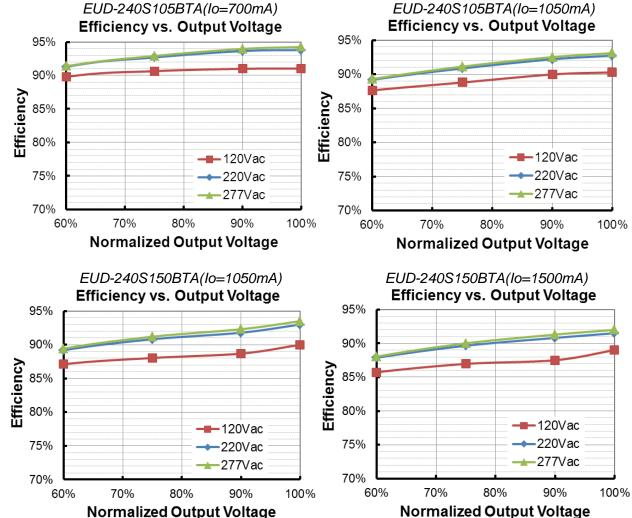


Rev. D

Inrush Current Waveform



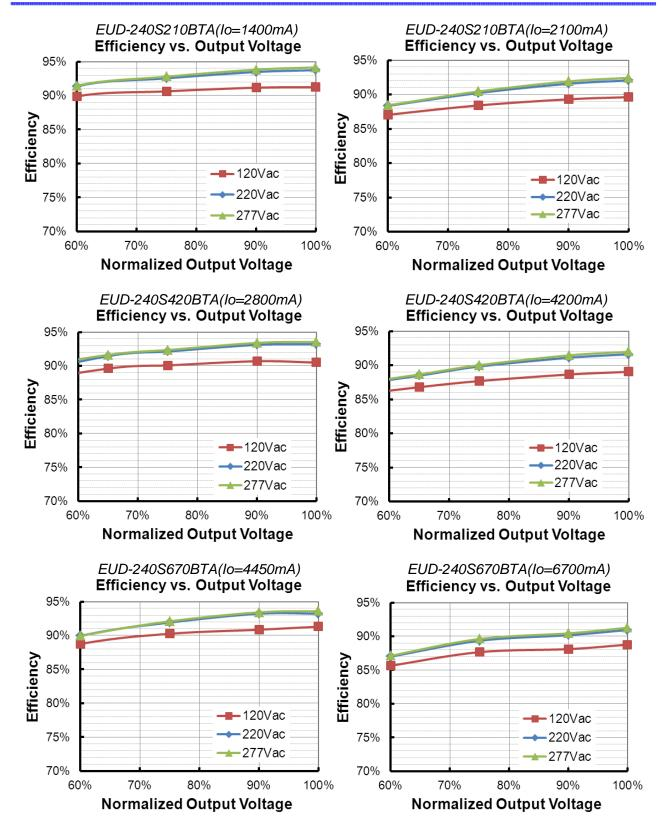




8/14

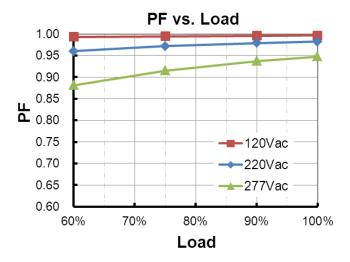
Fax: 86-571-86601139

Rev. D

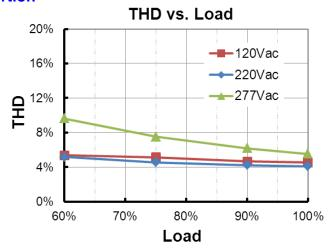


INVENTRONICS

Power Factor



Total Harmonic Distortion



Protection Functions

Total Cition 1 directions								
Parameter		Min.	Тур.	Max.	Notes			
	R1	-	7.81 kOhm	-	When R_NTC falls below R1, External Thermal Protection is triggered, reducing output current until R2 is reached.			
External Thermal Protection	R2	-	4.16 kOhm	-	When R_NTC is less than R2, output current is reduced to the programmed "Protection Current Floor."			
NTC	Protection Current Floor	10%loset	60%loset	100%loset	10%loset > Iomin (default setting is 60%)			
		Iomin	60%loset	100%loset	10%loset ≤lomin (default setting is 60%)			
Over Tempera	Over Temperature Protection		Decreases output current, returning to normal after over temperature is removed.					
Short Circuit Protection		Auto Recovery. No damage will occur when any output is short circuited. The output shall return to normal when the fault condition is removed.						
Over Voltage	Protection	Limits output voltage at no load and in case the normal voltage limit fails.						

10/14

Fax: 86-571-86601139

Dimming

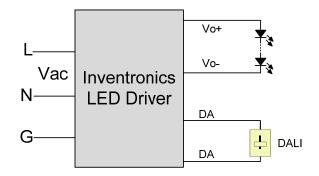
INVENTRONICS

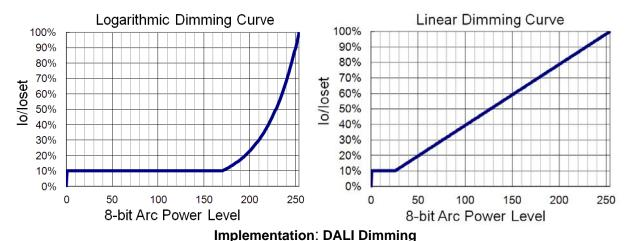


_

DALI Dimming

The recommended implementation of the dimming control is provided below.





implementation: 5/12/ 5/mining

Time Dimming

Time dimming control includes 3 kinds of modes, they are Self Adapting-Midnight, Self Adapting-Percentage and Traditional Timer.

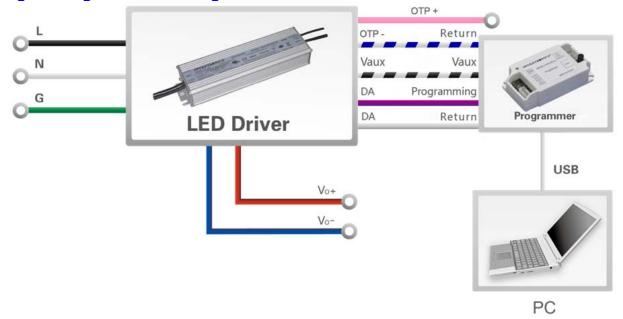
- **Self Adapting-Midnight**: Automatically adjusts the dimming curve based on the on-time of past two days (if difference <15 minutes), assuming that the center point of the dimming curve is midnight local time.
- **Self Adapting-Percentage**: Automatically adjusts the on-time of each step by a constant percentage = (actual on-time for the past 2 days if difference <15 min) / (programmed on-time from the dimming curve).
- Traditional Timer: Follows the programmed timing curve after power on with no changes.

Output Lumen Compensation

Output Lumen Compensation (OLC) may be used to maintain constant light output over the life of the LEDs by driving them at a reduced current when new, then gradually increasing the drive current over time to counteract LED lumen degradation.

Rev. D

Programming Connection Diagram



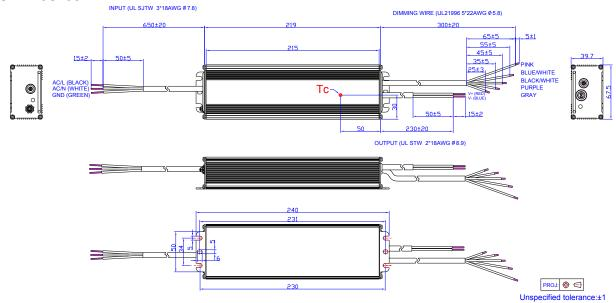
Note: (1) The driver does not need to be powered on during the programming process.

(2) Both "OTP-" and "DA" (gray) should be connected to "Return" of the programmer when programming.

Please refer to <u>PRG-MUL2</u> (Programmer) datasheet for details.

Mechanical Outline

EUD-240S105BTA

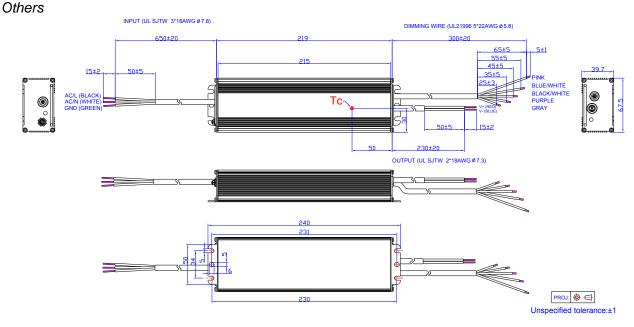


12 / 14

Fax: 86-571-86601139



Rev. D



RoHS Compliance

Our products comply with the European Directive 2011/65/EC, calling for the elimination of lead and other hazardous substances from electronic products.





Rev. D

Revision History

Change Boy		De	Description of Change						
Date	Rev.	Item	From	То					
2017-03-07	Α	Datasheets Release	1	/					
		EUD-240S150BTA	/	Added					
2017-08-21	В	Input Specifications	PF/THD	Updated					
		Temperature Coefficient of loset	1	Updated					
2047 40 20		Features	reatures 7 Years Warranty						
2017-10-26	С	General Specifications	Operating Case Temperature for Warranty Tc_w	Updated					
		Description	/	Updated					
		General Specifications	Lifetime	Updated					
2018-01-30	D	Operating Case Temperature for Warranty Tc_w	+70°C	+75°C					
		Lifetime vs. Case Temperature	/	Updated					